

CBA1 Extended Experimental Investigation

HOW TO REMOVE TAN STAINS FROM TOWELS

SCIENCE CBA

WHY I PICKED THIS EXPERIMENT

I was thinking of different ideas to do for my cba I knew I wanted to do something on beauty and it clicked all my mam's white towels are now orange!! I knew I should do a useful project on how to remove fake tan stains out of my beautiful white towels!!



CBA1 Extended Experimental Investigation

HYPOTHESIS

If I put a towel with tan stains into warm water and washing powder the tan will remove the best because washing powder is made for removing stains!

 Forms a testable hypothesis although not clearly explained.

BACKROUND RESEARCH

I asked my friends what their mam's use to get the tan out of the towels for some ideas on what to use, my list was :

- Washing powder
- Coco brown tan eraser (for skin)
- Vinegar

Extra .. I was going to use lemon juice but it and vinegar both had low pH so there would be no point!



CBA1 Extended Experimental Investigation

SAFETY • I wore a lab jacket • I wore safety goggles • I used gloves while scrubbing the tan off • We had adult supervision Lab Safety

2. Pays attention to safety





CBA1 Extended Experimental Investigation

METHOD - WASHING POWDER

- · Spread the tan evenly across the towel and let it set overnight
- Cut the towel into 4 even squares
- Turn your waterbath onto 45° and let it head up
- Pour I litre of the warm water into a container and set the container into the water bath (to keep temp the same)
- Add one spoonful of the washing powder to the water
- Put one square of the towel into the water and scrub for 5 minutes

3. Describes a safe method used to collect data - some of the steps are understandable but lack detail

METHOD - VINEGAR

- · Get another container and fill it with one litre of water
- Put the container into the water bath
- Put one spoonful of the vinegar into the water
- Put one square of the towel into the water and scrub for 5 mi



4. Describes method used to collect data photograph enhances method



CBA1 Extended Experimental Investigation

METHOD - TAN ERASER

- Get another container and fill it with one litre of the water
- Place the container in the waterbath
- Put one spoonful of tan eraser into the water
- Put one square of the towel into the water and scrub for 5 min



5. Describes method used to collect data photograph enhances the method

METHOD - COLD WATER AND TAN ERASER

- See which one worked the best in this case it was the tan eraser
- Get another container and fill it with one litre of COLD (tap) water
- Put one spoonful of the tan eraser into the water
- Put one square of the towel into the water bath and sorub for 5 minutes

 And you're finished!!

6. Describes method used to collect dataphotograph enhances the method



CBA1 Extended Experimental Investigation

RESULTS

- · My hypothesis was wrong
- Warm water and the tan eraser removed the tan the best went fully white !!
- Then tan eraser and cold water went the slightest bit pink could barely see it
- Then washing powder went a slightly lighter pink than the vinegar but all tan was removed
- Then vinegar went a pink colour but all the tan was removed

6. Refers back to hypothesis

7. States a relationship between the variables

RESULTS



Tan eraser and cold water tan eraser vinegar washing powder

8. Uses an informative representation of the results



CBA1 Extended Experimental Investigation

STRENGTHS VS WEAKNESSES

• Strengths:

Tan was removed

Weaknesses

Some of the towels went pink

Extra: The reason the washing powder went pick was because of the bleach!!

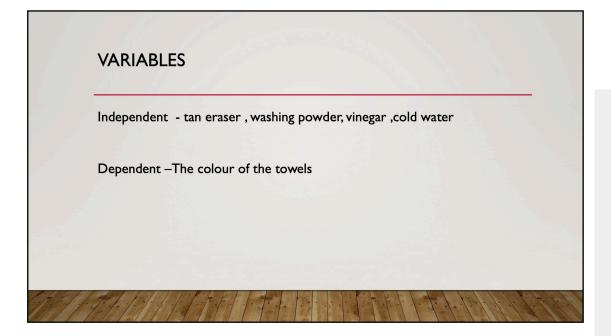
9. States limitations although they are not explored


RELIABILITY AND FAIRNESS

- Same amount of water
- Same amount of change
- Same temp water
- · Same amount of time in the water
- Same amount of tan



CBA1 Extended Experimental Investigation





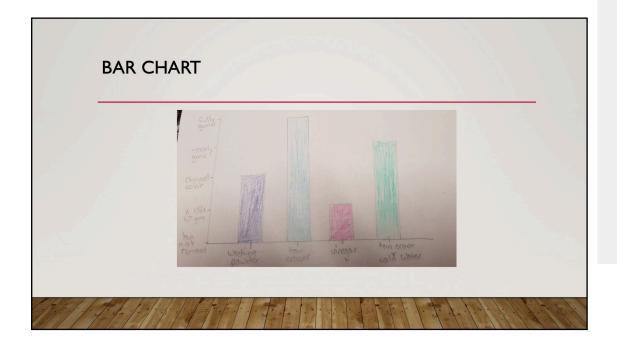
10. Labeled diagram enhances the method which is reproducible



CBA1 Extended Experimental Investigation

TABLE OF RESULTS		
Change	Colour	To:
Tan eraser	Tan colour	White
Washing powder	Tan colour	Pink
Vinegar	Tan colour	Light pink
Tan eraser + cold water	Tan colour	Almost white

11. Displays data on simple charts



12. An informative chart for displaying results



CBA1 Extended Experimental Investigation

MY EXPERIMENTS USE IN SOCIETY

- · This project is really useful for
- Most students
- · The students' parents
- Anyone who is going out for an event

They won't ruin their towels anymore and no angry mams!

CONCLUSION

My hypothesis was proven wrong!

Tan eraser worked the best to remove the tan from the towel!!!

And washing powder actually was the worse it was almost hot pink!

Now I am going to use this every time I put tan on !!

13. Draws a conclusion based on data collected



CBA1 Extended Experimental Investigation

POST INVESTIGATION REFLECTION

· What worked well?

our teamwork and communication worked very well during this experiment

· What would I do differently if doing this investigation again?

I would to it 3 times for accuracy and use 2 or 3 different tan brands

· What have I learned from this experiment?

I learned from now on I will use tan eraser to remove the tan stains from my towels and not to use washing powder because it makes your towels pink !

OVERALL JUDGEMENT



IN LINE WITH EXPECTATIONS

