# Junior Cycle Visual Art





# Junior Cycle Visual Art: First Year



#### Strand: Art

# Learning outcomes in focus

#### Students should be able to:

**1.4** demonstrate how they use drawing to observe, record and analyse the human figure and the world around them.

**1.2** respond to an artwork using critical and visual language

**1.12** apply their understanding of the art elements and design principles to make an artwork

**1.14** use media to create their own artwork

# Learning intentions\*

## We are learning to:

- use a variety of drawing techniques to record and analyse a primary source
- describe and discuss, using Visual Thinking Strategies, a work of art
- use tracing paper/viewfinders to make compositions
- experiment and select cool and warm colours
- identify and select final composition
- apply paint and make marks using a variety of materials
- mount/frame work and select a title (with artist's statement)
- reflect on my learning

## Theme: Abstract Painting

# Teaching and learning context

This was a "taster" project for mixed ability students at the beginning of first year. They were asked to identify, select and make drawings of a primary source in their Visual Art sketchbooks. They used these drawings as the basis for small colour-studies, one of which would be framed. The learning intentions were shared with the students and they devised the success criteria.

Students chose a primary source and made blind, modified blind and line drawings. They discussed a painting using the Visual Thinking Strategies methodology and used their learning to identify the important parts of a painting. They drew A5 shapes on tracing paper and used them to identify interesting compositions. They made a cool coloured study with colour pencils, used warm colours with watercolours on watercolour paper and they used acrylic paint on canvas paper (in a colour scheme of their choice). They also reflected on their learning during the project.

#### Task

To develop a small scale abstract painting

## **Success Criteria\*\***

**SC1:** Show observation of primary sources through drawing


**SC2**: Develop my drawings using blind, modified and line techniques

**SC3**: Identify and select an effective coloured composition

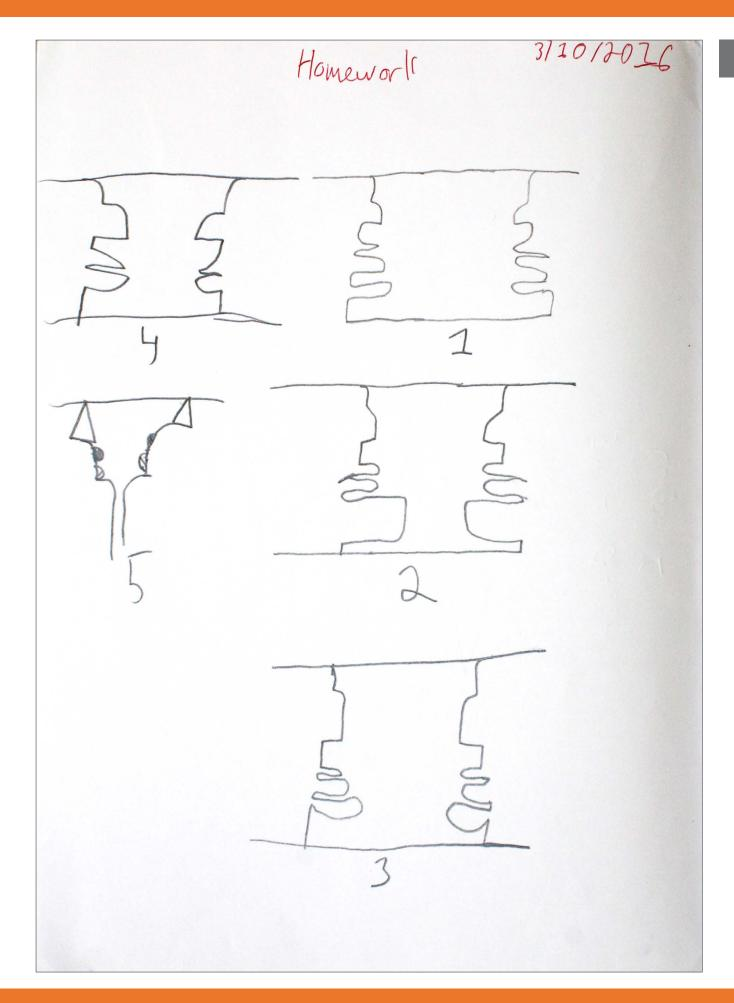
**SC4**: Make a range of warm/cool colours and apply them using a variety of media

**SC5**: Reflect on our learning and the appropriateness of our titles









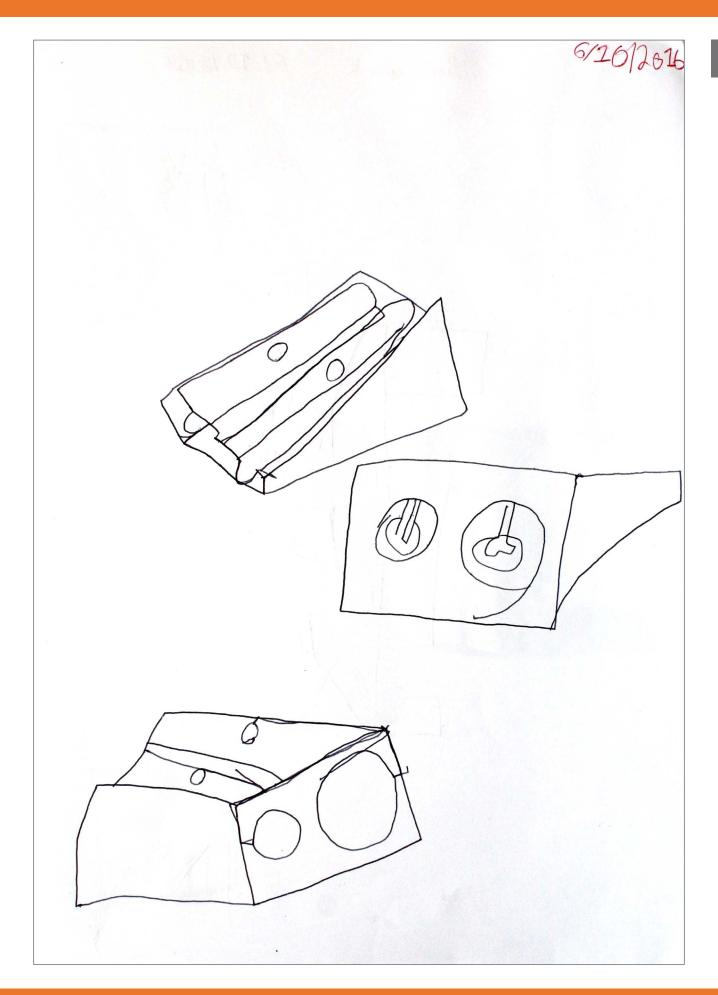







Line drawing: A drawing done using only narrow lines without blocks of shading Domework trophy for winning draughts competition
















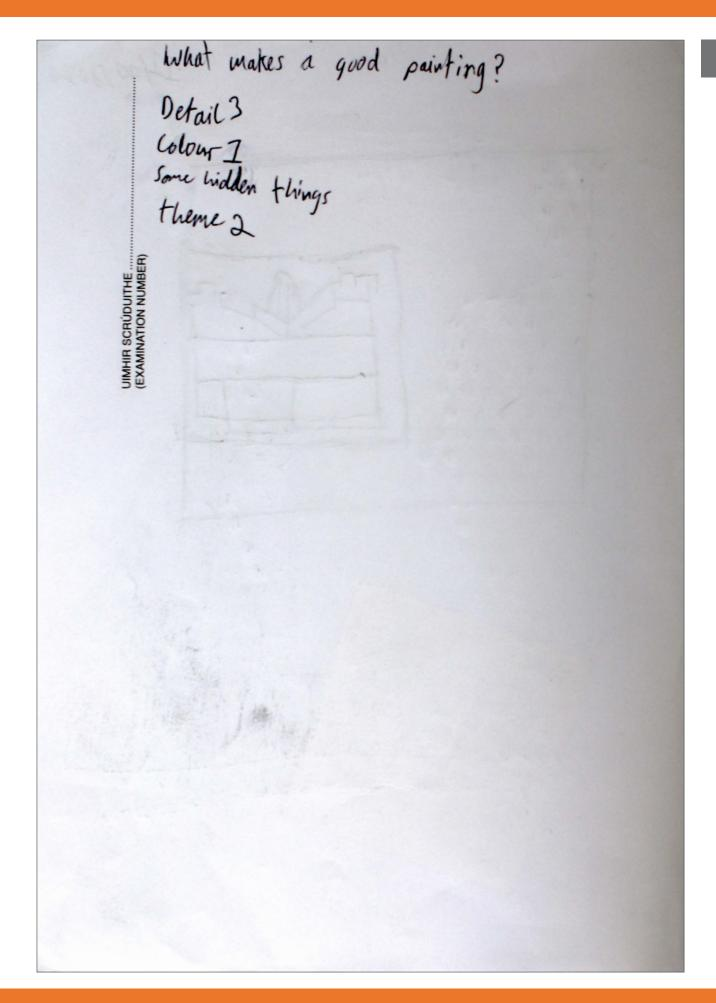




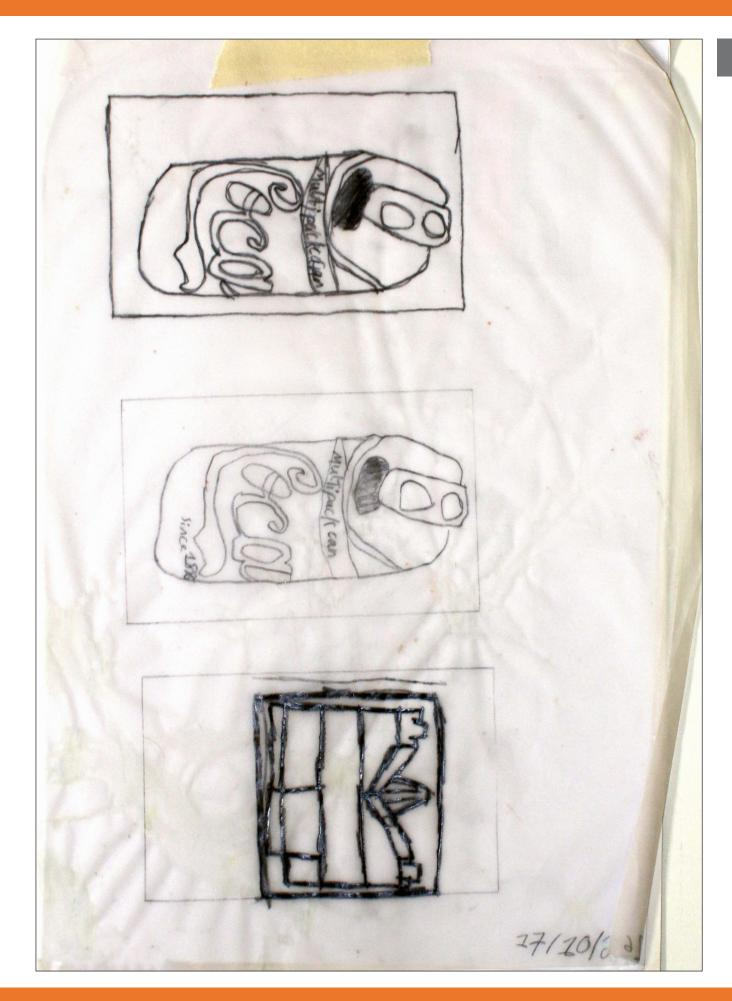




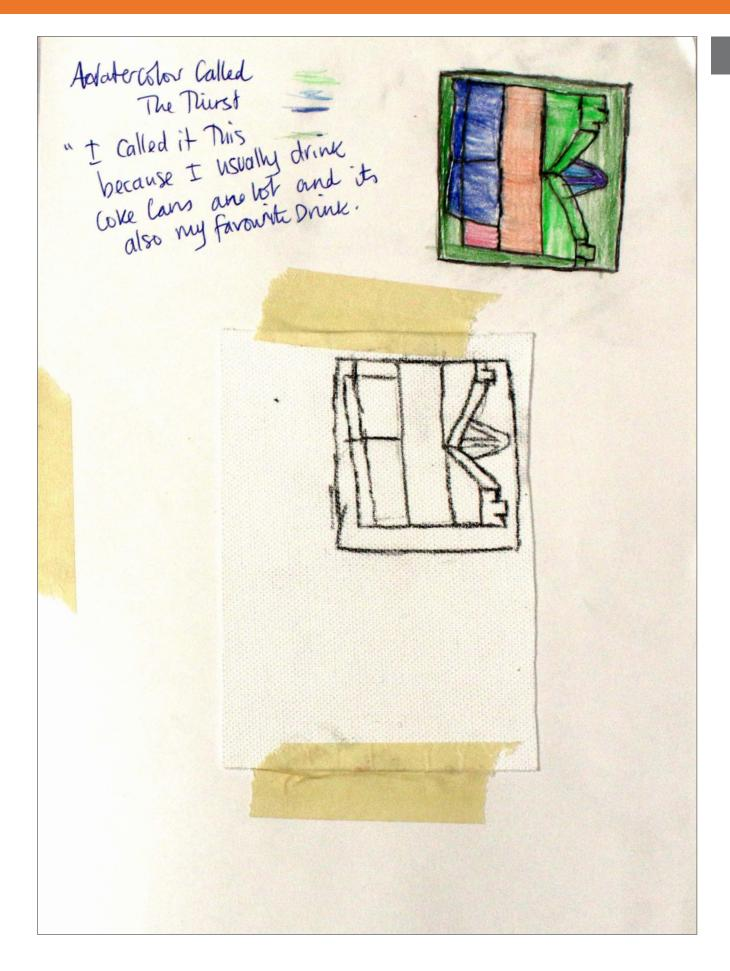




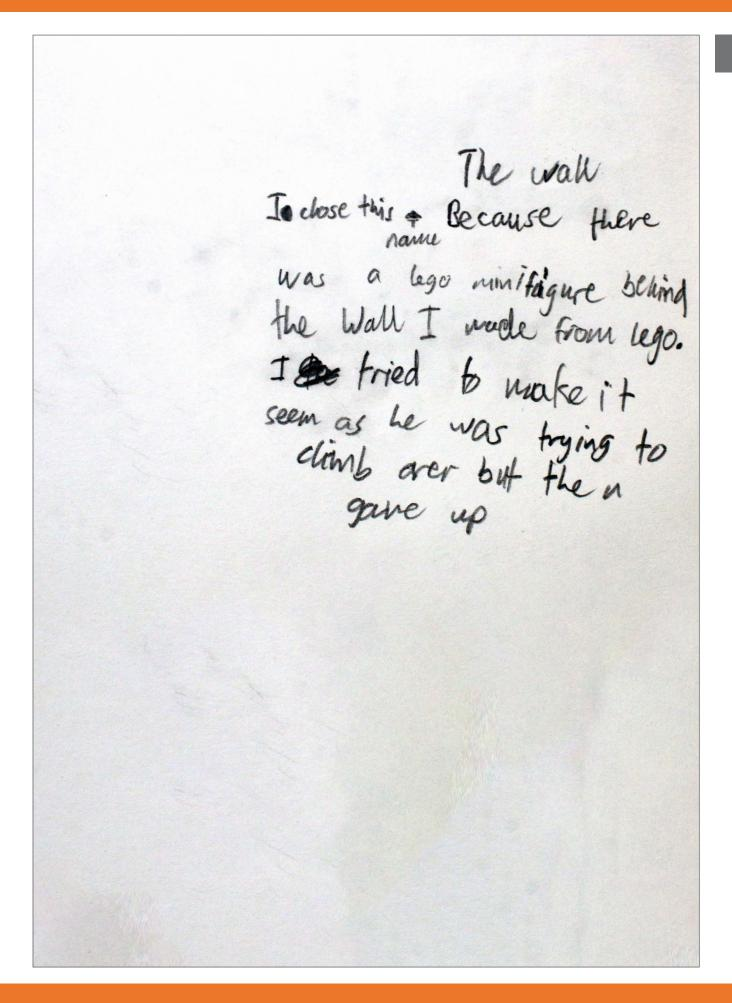




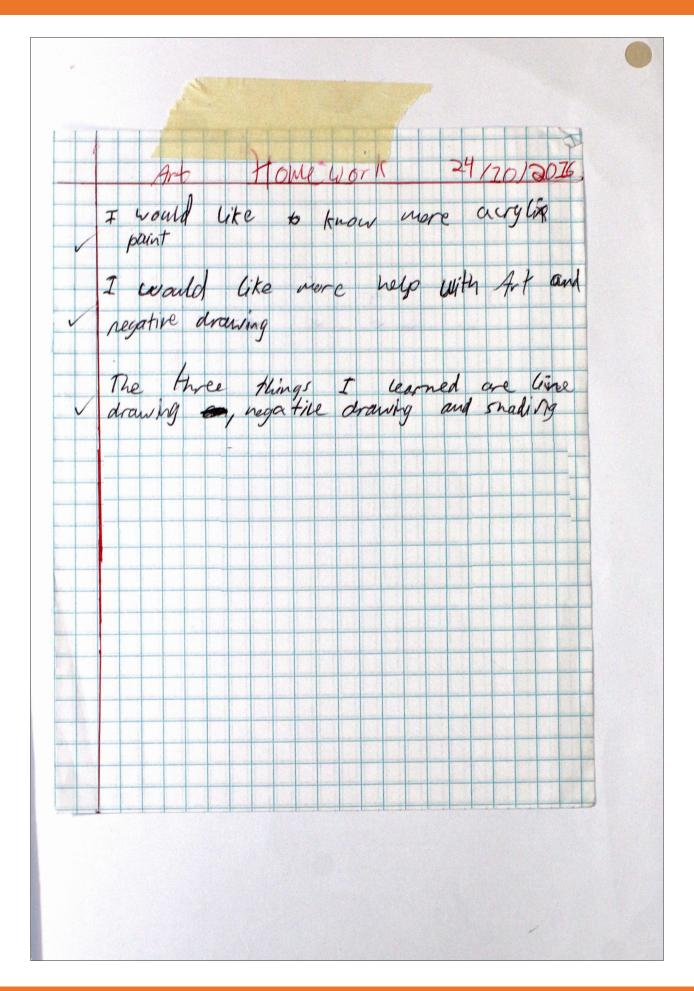




















# Junior Cycle Visual Art: First Year



## Teacher annotations using the success criteria

The annotations capture observations by the teacher, using the success criteria, with a view to establishing the level of achievement this work reflects. The annotations and judgments were confirmed by a Quality Assurance group, consisting of practising teachers and representatives of the NCCA, the Inspectorate, the State Exams Commission and the Junior Cycle for Teachers support service.

## The student fulfilled all success criteria as:

SC1: their work has been developed from interesting, highly personalised sources

**SC2**: their drawing skills are weak initially but good progress is evident

SC3: interesting and varied areas are identified for composition including experiments with colour

SC4: careful use of colour has been employed and skillfully applied

SC5: the reflection on learning is good but the title could have been more considered

**Overall judgement:**  $\blacksquare$  In line with expectations



