Junior Cycle Business Studies: First Year



Strand: Our Economy

Introducing the economic framework

Learning outcomes in focus

Students should be able to:

Our Economy 3.2 Explain how individuals, organisations (for profit and not for profit) and the government work together to distribute economic resources used to produce goods and services

Our Economy 2.9 Develop a simple business plan for a new or existing product or service

Learning intentions*

We are learning to:

- Display entrepreneurial thinking by designing a new product
- Research how the factors of production are used in the production of goods
- Categorise the factors of production used to make the product by completing the graphic organizer
- Identify the target market at which the product is aimed
- Plan and express ideas clearly through a visual medium
- Communicate and negotiate action as part of group work
- Reflect on our own learning and evaluate the work of one another

Teaching and learning context

This task was set for first year students after three class periods on the distribution of economic resources. The class had prior experience of enterprise and marketing. They also had experience of peer to peer evaluation and self-reflection. The task was conducted as a pair work activity. The students had one class period to present their product.

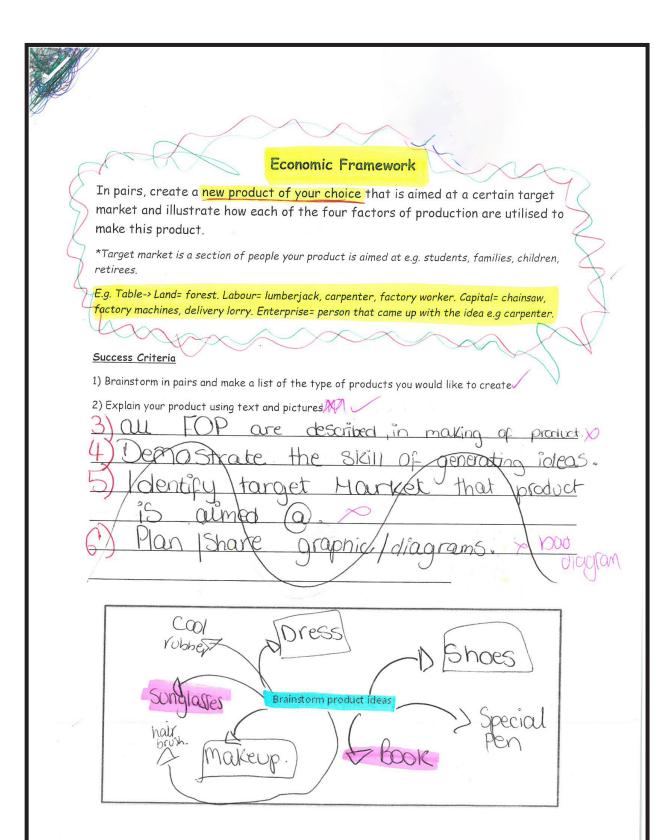
Task

Using a graphic organizer, you will design a new product and explore what factors of production will be necessary in order for the product to be produced. You will evaluate your own work and that of a classmate. You will work in pairs.

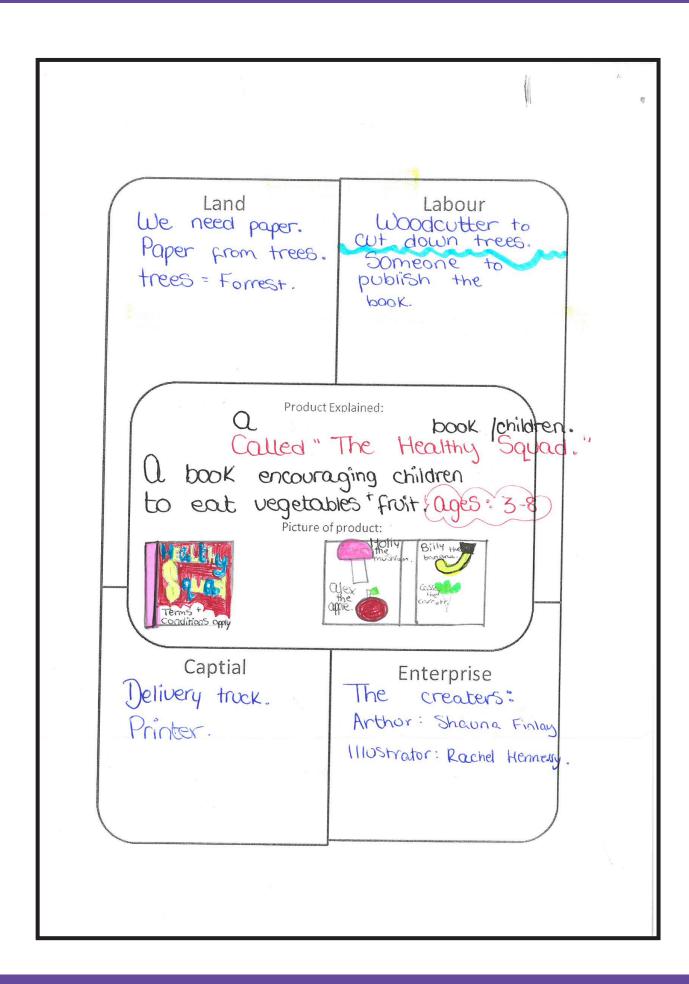
Success Criteria**

- **SC1:** Conduct a brainstorm, demonstrating the skill of generating ideas
- **SC2:** Explain our product using text and pictures
- **SC3**: Describe the factors of production clearly using examples
- **SC4:** Identify an entrepreneurial opportunity and a target market
- **SC5**: Plan and express ideas clearly using a graphic organizer

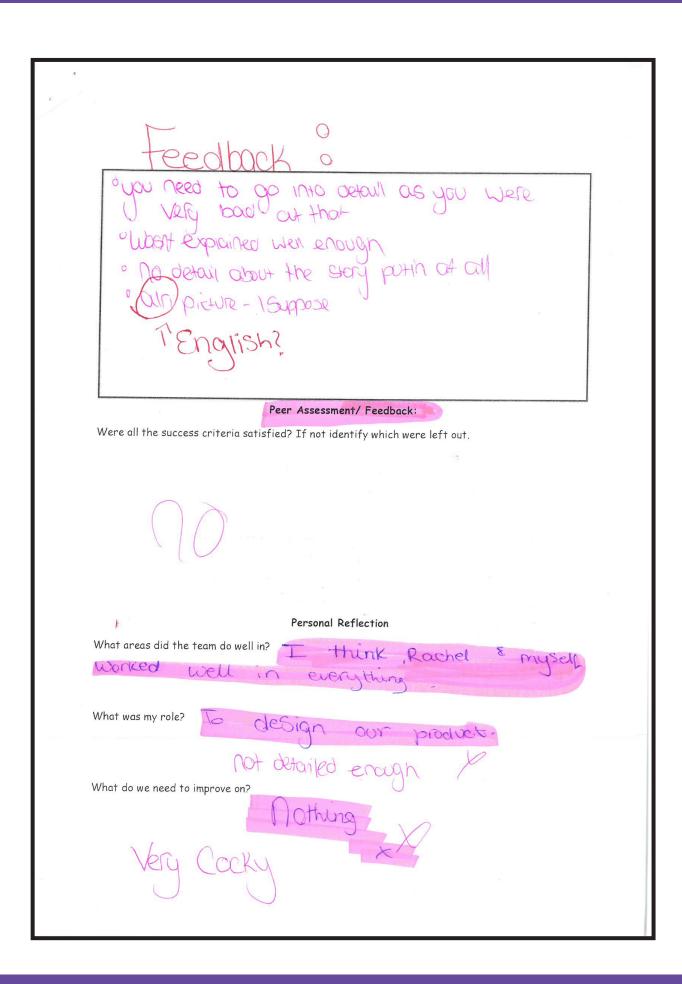












Junior Cycle Business Studies: First Year



Teacher annotations using the success criteria

The annotations capture observations by the teacher, using the success criteria, with a view to establishing the level of achievement this work reflects. The annotations and judgments were confirmed by a Quality Assurance group, consisting of practising teachers and representatives of the Inspectorate, the State Exams Commission and the Junior Cycle for Teachers support service.

The student fulfilled all success criteria as they:

SC1: The student conducted a very good brainstorm, demonstrating the skill of generating ideas

SC2: The student provided a very good explanation of the product

SC3: The student provided some examples of the factors of production although the description of the factors could be improved

SC4: The student's personal reflection was limited

SC5: Use of the graphic organiser was limited. Clearer descriptions and more examples were needed for each section. Explanation needed more conviction and detail.

Overall judgement: \blacksquare In line with expectations

